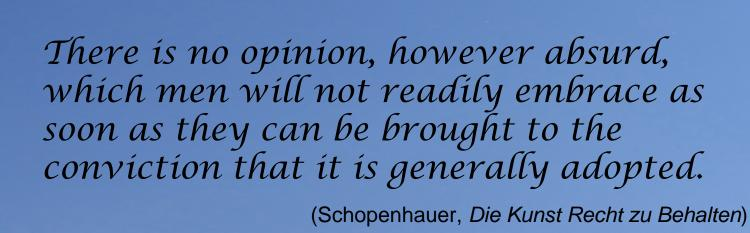
"A Cool Look at Global Warming"



Presentation to the Chatswood Rotary Club

Philip R. Wood Managing Director & CEO, Intec Ltd





Carbon Dioxide (CO₂) is:

- 1. Naturally occurring
- 2. Invisible
- 3. Odourless
- 4. Non-toxic
- 5. Necessary for all plant life (photosynthesis)
- 6. Emitted by all animal life (breathing etc.)

So why is CO₂ called a "pollutant"?

Answer:

Because it is a "greenhouse gas" - even though greenhouse gases make Planet Earth liveable(+14°C average global temperature, rather than -19°C otherwise)

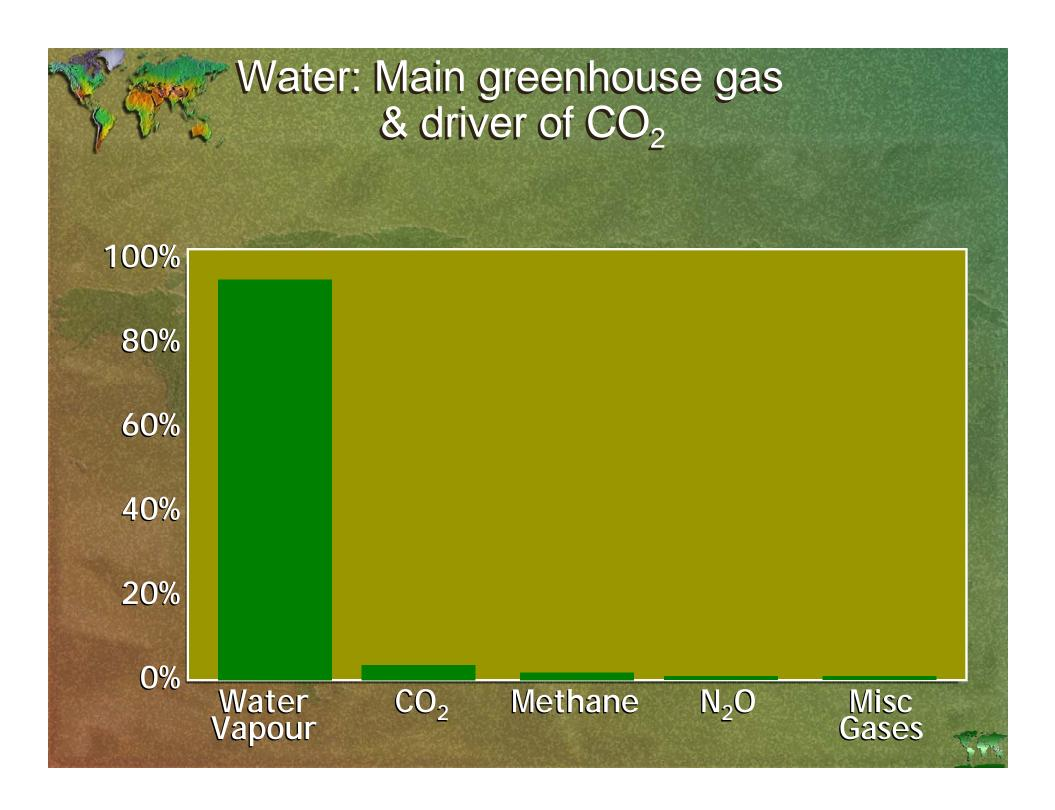
Greenhouse gases, in order of importance, comprise:

Water vapour 97%

Carbon Dioxide 2%

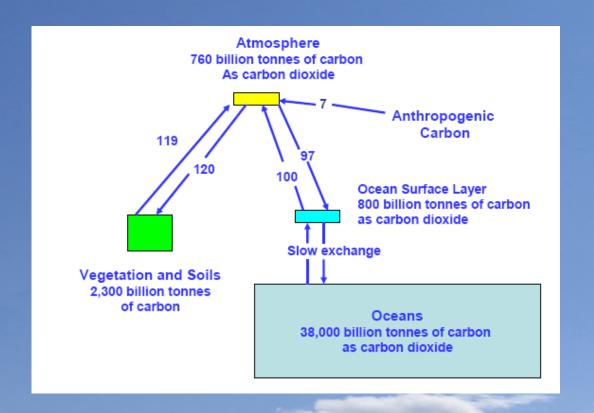
Methane, N₂O, etc. 1%

So along with your exhaled breath, fluffy clouds and cow belches are also villainous "pollutants"!

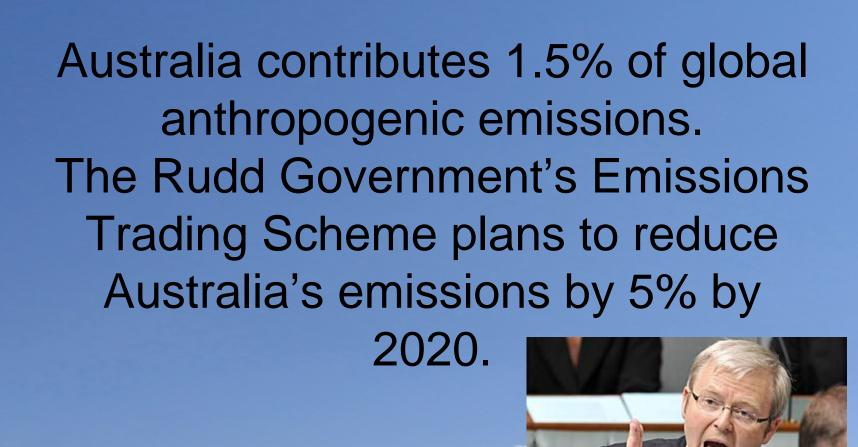


Humankind currently contributes 3% of the Earth's annual emissions of CO₂ into the atmosphere. The 97% balance of emissions is split between vegetation and soils (53%) and the oceans (44%).

Carbon Dioxide in a Cooling World



Annual Carbon Flux between the Oceans, Vegetation and Soils, Humankind and the Atmosphere



The Australian Government's "Carbon Pollution Reduction Scheme" will therefore have the following impact on the world's greenhouse effect:

100% x 2% x 3% x 1.5% x 5% = 0.000045 %

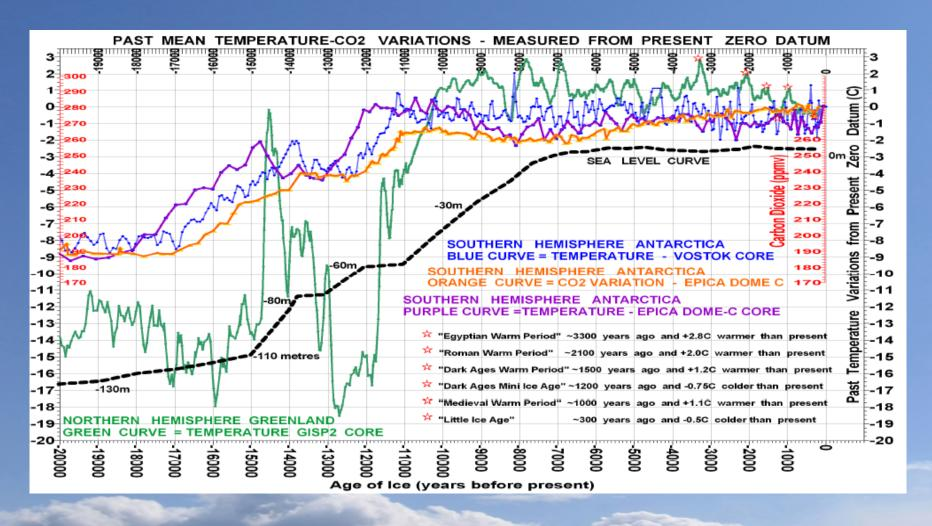
or about a 2.2 millionth!

(Equal to one footstep in a walk around the equator!)

So, to justify this huge national effort for effectively nil outcome, carbon dioxide must be the real villain of 'catastrophic' Global Warming:

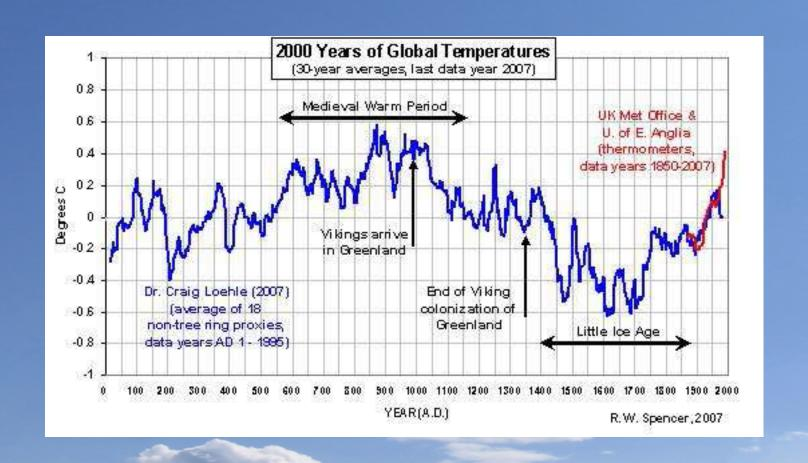
Right?

Wrong!



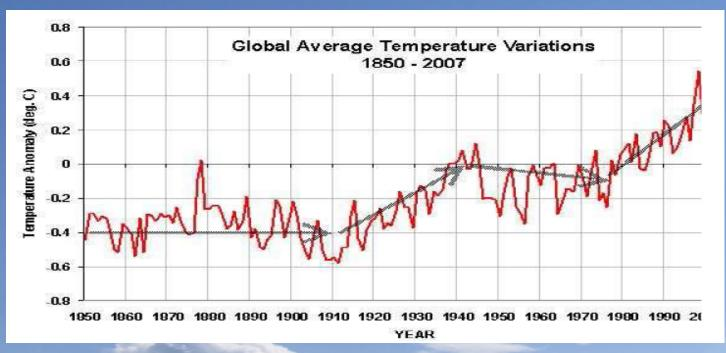
Temperatures, CO₂ and sea levels for the last 20,000 years

Temperatures for the last 2,000 years

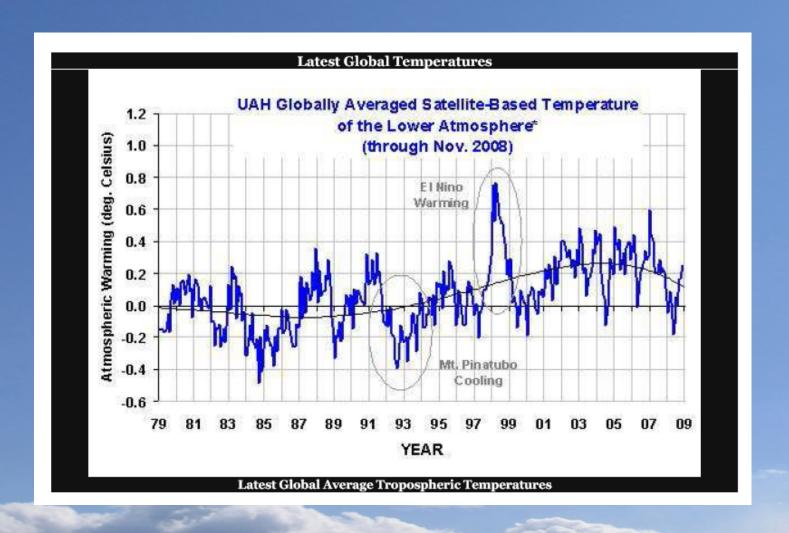


1850 - 2007

Globally averaged temperature variations between 1850 and 2007 show the emergence from the "Little Ice Age" in the early 1900's, slight cooling in the 1940's to the 1970's, and then warming again since the 1970's, followed by cooling since 1998.

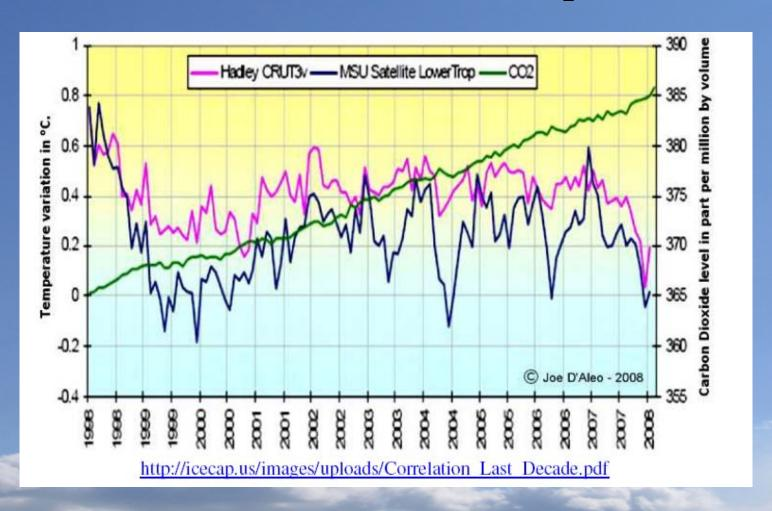


1979 - 2009




1998 - 2008

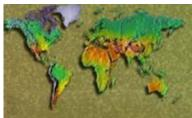
World Temperatures Falling Whilst CO₂ Keeps Rising



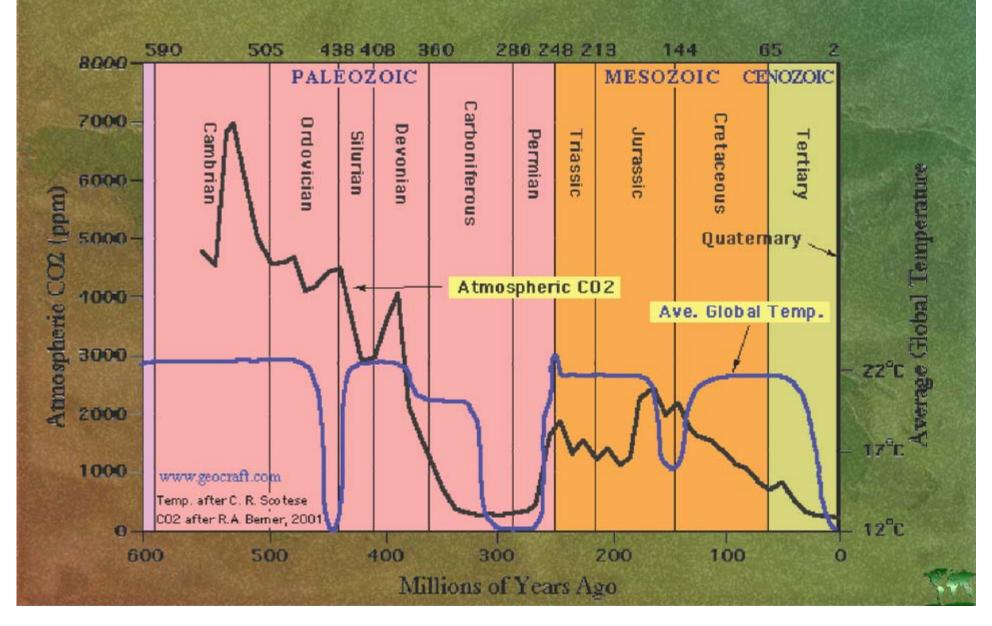
Correlation can exist without causation,

but causation cannot exist without correlation.





Climate change over time



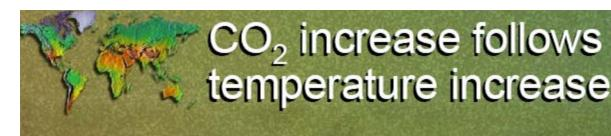
Atmospheric Temperature and Carbon Dioxide Content over the Ages.

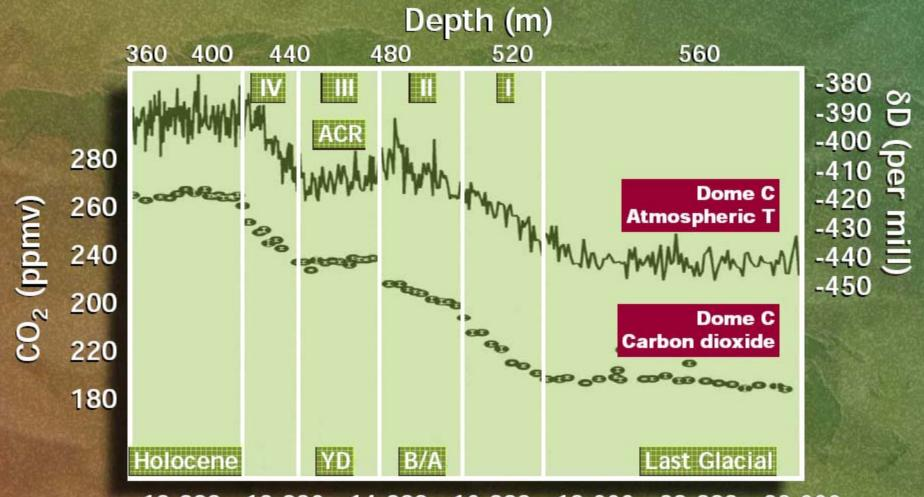
Geological Era	Million Years Ago	Carbon Dioxide ppm	Av Global Temperature ⁰ C
Cambrian	550	6,000	23
Ordovician	470	4,200	23 – 12
Silurian	430	3,500	17 - 23
Devonian	380	2,100	23 – 20
Carboniferous	320	1,000 - 200	20 – 12
Permian	270	200 - 1,900	12 - 23
Triassic	230	1,500	23 – 22
Jurassic	170	2,000	22 – 16
Cretaceous	110	1,500	16 – 22
Tertiary	40	500	22 – 12
Present Time	0	385	14 - 16*

Temperature after C.R. Scotese http://www.scotese.com/climate.htm

CO2 after R.A. Berner, 2001 (GEOCARB III)

See also: www.geocraft.com/WVFossils/Carboniferous_climate.html

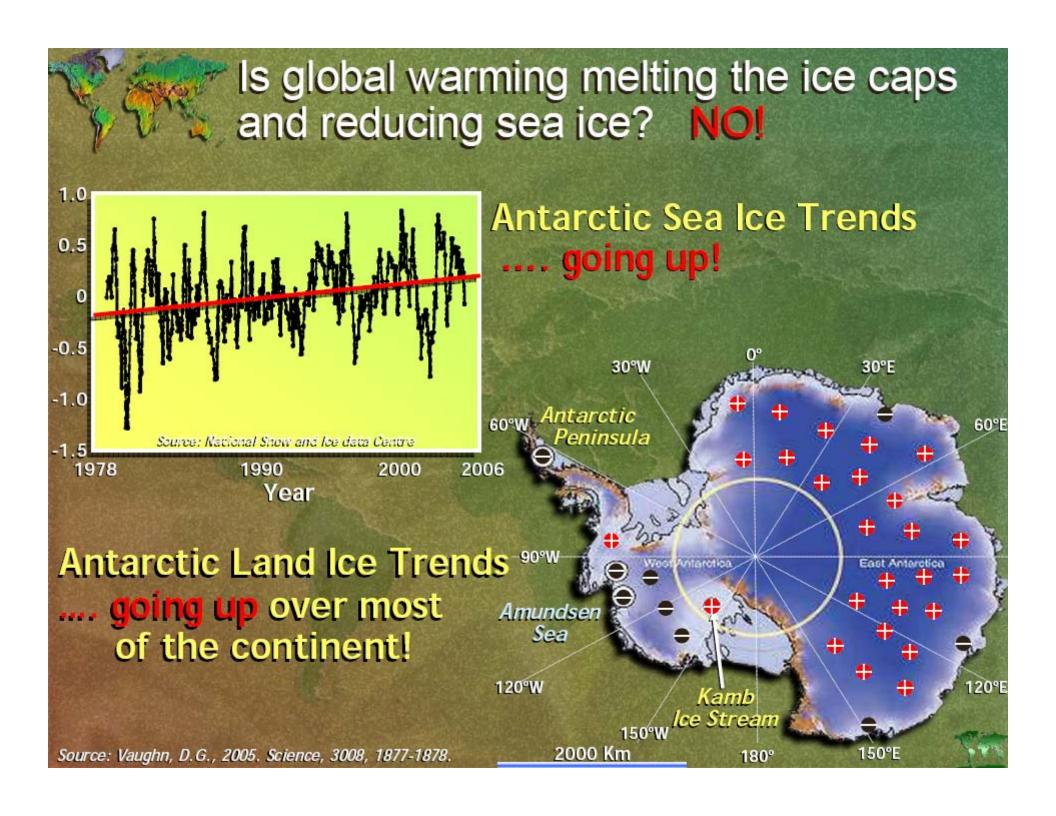


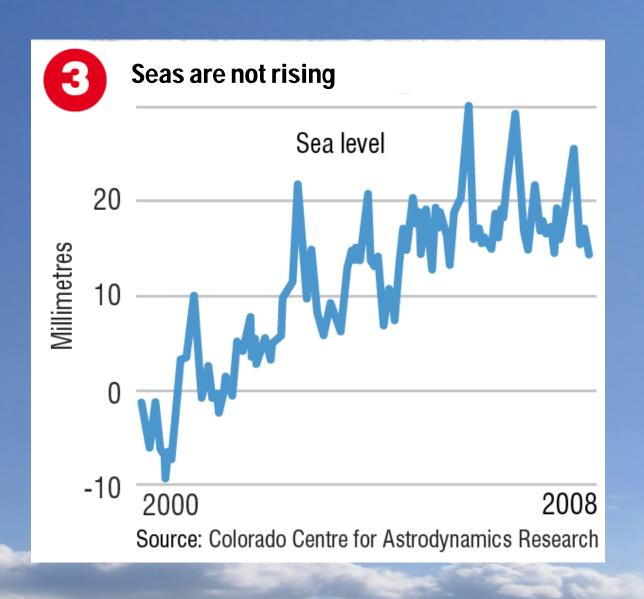


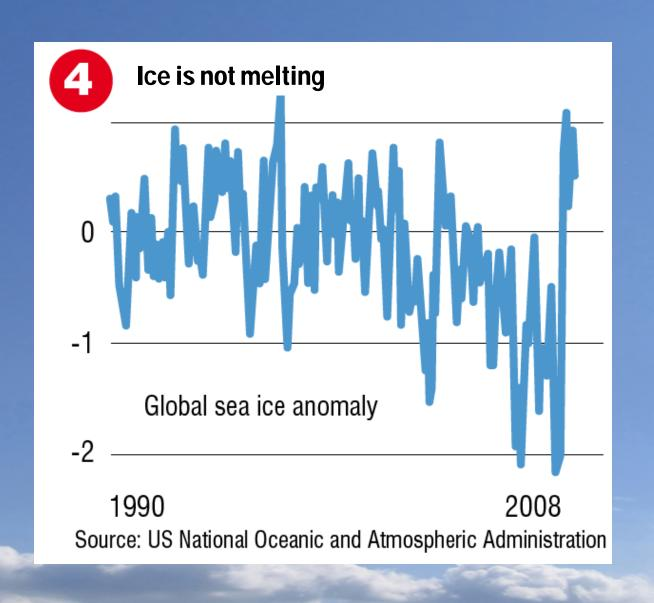
10,000 12,000 14,000 16,000 18,000 20,000 22,000 Age - Years Before Present

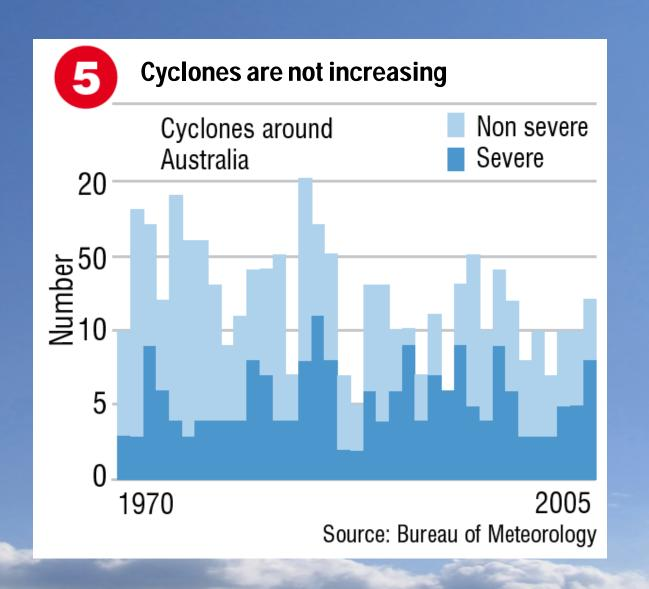
Source: Monnin et al, . Science , Vol 291, % January 2001.











Everything presented so far has been indisputable empirically observed data.

Global warming advocates have no choice but to agree, even if they are reluctant to be open with us all on these matters.

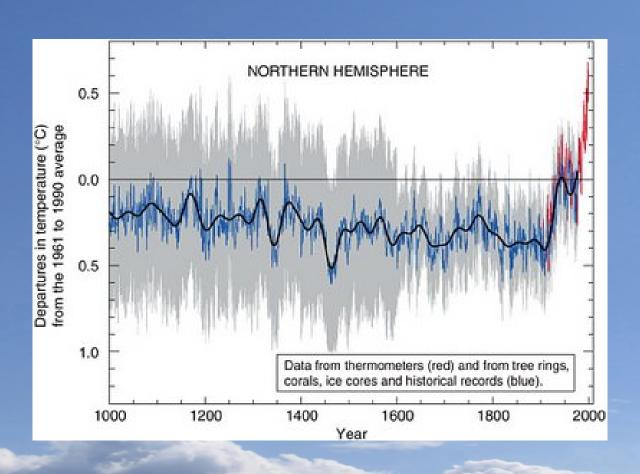
The difference comes when modelling the future: "bulldust in, bulldust out"!

It really began with the IPCC.



- ⇒ Set up in 1988 under UN auspices
- ⇒ Does not carry out research or monitor climate
- Assimilates available information to inform governments of the world
- ⇒ Global quasi-monopoly of official scientific advice
- → Has mutated into a politically correct alarmist pressure group
- Notorious "hockey stick" quietly dropped from latest 2007 Report
- ⇒ Joint winner of the Nobel Peace Prize!

"Hockey Stick"



IPCC Projections for 2100

Temperature – increase of <3°C

N.B. Current world average 14°C (Helsinki 5°C, Singapore 27°C)

Sea Levels – 18-59cm higher

N.B. Average twice-daily tide ~200cm (Al Gore's movie – 700cm)

+ Diseases (e.g. malaria), floods, droughts, hurricanes, etc.

Of course, no benefits from warming!

Leading Global Warming Advocates

Al Gore – Joint Nobel Peace Prizewinner for "An Inconvenient Truth"

Tim Flannery – 2007 Australian of the Year for "The Weather Makers"

Sir Nicholas Stern – Author of the U.K. Government's Stern Review

Ross Garnaut – Author of the Australian Government's Garnaut Report

Australian Politicians - Kevin Rudd, Penny Wong, Peter Garrett, Malcolm Turnbull, Bob Brown, etc.

Leading Australian Sceptics

Politicians Martin Ferguson, Cory Bernardi, Barnaby Joyce,

Michael Costa, Peter Walsh, Ron Boswell

Scientists Bob Carter, Ian Plimer, Bill Kininmoth, David Evans

Lobbyists Ray Evans (Lavoisier Group)

Viv Forbes (Carbon Sense Coalition)

Max Rheese (Australian Climate Science Coalition)

Leon Ashby (Climate Sceptics Party)

Journalists Andrew Bolt, Miranda Devine, Terry McCrann,

Christopher Pearson, Piers Akerman, Alan Jones

Archbishops! Cardinal George Pell

Australia's Proposed Emissions Trading Scheme

- → Multi-billion dollar per annum carbon tax by another name
- Creates massive distortions in our economy
- → Directly reduces international competitiveness
- Produces grinding bureaucratic intervention to redistribute impact for political expediency

20% Renewable Energy Target by 2020

- Most renewable energy is presently hydro (little scope for increase)
- ⇒ Wind and solar do not produce baseload power (therefore require ~85% baseload back-up)
- Geothermal 'hot rocks' too isolated
- ⇒ Uranium (ruled out politically why?)
- Carbon Geo-Sequestration (expensive and unproven)


THANK GOD FOR CARBON



Acknowledgement

From the opening title to the concluding illustration, my presentation has been the hurried compilation of a "magpie patchwork plagiarist". If it contains any errors, they are likely to be mine.

However I acknowledge and thank the many unattributed contributors, confident that they would want this message to be spread as widely as possible.



Philip R. Wood Managing Director & Chief Executive Officer Intec Ltd

philip@intec.com.au

PO Box 1507 North Sydney NSW 2059

Level 3, 2 Elizabeth Plaza

North Sydney NSW 2060

Phone: (02) 9925 8170

Facsimile: (02) 9925 8110

www.intec.com.au